### PHYSICS AND CHEMISTRY OF SOLID STATE

V. 23, No. 4 (2022) pp. 714-719

Section: Technology

DOI: 10.15330/pcss.23.4.714-719

#### Vasyl Stefanyk Precarpathian National University

#### ФІЗИКА І ХІМІЯ ТВЕРДОГО ТІЛА Т. 23, № 4 (2022) С. 714-719

Технічні науки

PACS: 64.10.+h, 05.70.Fh

ISSN 1729-4428

## Yu.G. Chabak<sup>1,2</sup>, M.A. Golinskyi<sup>1</sup>, V.G. Efremenko<sup>1,2</sup>, K. Shimizu<sup>3</sup>, H. Halfa<sup>4</sup>, V.I. Zurnadzhy<sup>1</sup>, B.V. Efremenko<sup>1</sup>, T.M. Kovbasiuk<sup>5</sup>

## Phase constituents modeling in hybrid multi-component high-boron alloy

<sup>1</sup>Pryazovskyi State Technical University, Mariupol, Ukraine, vgefremenko@gmail.com,
 <sup>2</sup>Institute of Materials Research of Slovak Academy of Sciences, Kosice, Slovakia
 <sup>3</sup>Muroran Institute of Technology, Muroran-city, Hokkaido, Japan,
 <sup>4</sup>Central Metallurgical Research and Development Institute, Eltebbin, Helwan, Cairo, Egypt,
 <sup>5</sup>Lviv Polytechnic National University, Lviv, Ukraine

The present work is focused on analyzing the thermodynamically equilibrium path of structure formation in a multi-component Fe-W-Mo-Cr-Ti-Mn-Si alloy of tribotechnical purpose, containing 0.72 wt. % C and 2.75 wt. % B is analyzed. Computer simulation of the crystallization process was performed using the program "Thermo-Calc Software". It was found that the alloy belongs to the hyper-eutectic compositions, since its crystallization begins at 1472 °C with the formation of primary boride WB and carbide TiC. After a series of subsequent eutectic reactions (in the range of 1126-923 °C) and solid-phase transformations, a set of equilibrium phases is formed in the alloy, which at room temperature consists of borides WB, MoB, Fe<sub>2</sub>B, Cr<sub>4</sub>B, Mn<sub>4</sub>B, carbides TiC, M<sub>7</sub>C<sub>3</sub>, and ferrite. The total volume fraction of borides and carbides is 45.05 vol. %. A comparison of the obtained data with the results of the study of the manufactured alloy showed that the simulation with "Thermo-Calc Software" provides satisfactory adequacy in predicting the structure in the alloys of the selected alloying system.

Keywords: multi-component cast iron, boride, carbide, microstructure, modelling.

Received 07 July 2022; accepted 22 November 2022 p.

### Introduction

Tribotechnical alloys are designed for operation under heavy friction and wear. Their chemical composition is constantly being upgraded to meet the growing demands of the intensification of equipment usage. There are different approaches to the selection of chemical composition and heat treatment of wear-resistant alloys, most of which are aimed at obtaining a heterophase structure with a high volume fraction of hard phase components which are compounds of transition metals with C, N, B [1, 2]. White alloy cast irons are widely used in various fields of related to the grinding, processing, and transportation of minerals (mining, metallurgy, heat energy production, etc.) [3, 4]. This group of alloys includes multi-component cast irons alloyed with a complex of carbide-forming elements (W, Mo, V, Cr), taken in equal proportions, forming a multiphase structure with a set of different carbides (MC,  $M_2C$ ,  $M_6C$ ,  $M_7C_3$ ), distributed within austenitic-martensitic matrix [5, 6]. Due to this structure, multi-component cast irons performed an improved service life in terms of metallurgical and cement equipment [7]. An alternative approach is the replacement of carbon in cast iron with boron, allowing the formation of borides and carboborides, which have an advantage over carbides in hardness and wear resistance [8-10]. In this case, boron is introduced into unalloyed or lowchromium cast iron [11], as well as to high-speed steels [12, 13].

In [14], the authors proposed a new "hybrid" approach, which consists in combining the multi-component alloying principle with adding an increased amount of boron and such a strong carbide-forming element as titanium [15]. This approach aims at the formation of

complex carboboride phases with advanced tribological characteristics [16]. The implementation of new ideas should be based on computer modelling, which is now widely used at the preliminary stage of the alloy design [17, 18]. This work is devoted to forecasting the phase-structural state on the basis of thermo-dynamic modelling performed by the "Thermo-Calc Software".

### I. Results and Discussion

The study material was a high-boron multicomponent alloy of chemical composition (wt.%): 0.72 C; 2.75 B; 0.90 Mn; 1.10 Si; 10.35 Cr, 5.05 W, 5.57 Mo, 2.60 Ti, Fe - residue. The technology of manufacturing this alloy, the method of its study and phase-structural state are described in detail in [14]. According to Figure 1, the alloy is hyper-eutectic since its microstructure consists of (a) coarse primary precipitates of complex-alloyed carboboride  $M_2(B,C)_5$  (where M=W,Mo,Ti,Fe), (b) dispersed titanium carboboride Ti(C,B), and (c) two types of eutectic which are "Chinese Script"-shaped (based on carboboride M<sub>2</sub>(B,C)<sub>5</sub>) and "Rosette"-shaped (based on carboboride (Fe,Cr,Mo,W,Mn)<sub>7</sub>(B,C)<sub>3</sub>) [14]. The metal matrix of the alloy is predominantly ferritic with a small amount of pearlite. The sequence of formation of phasestructural components during crystallization of this alloy under equilibrium conditions was studied by thermodynamic modelling using the "Thermo-Calc Software" [18].

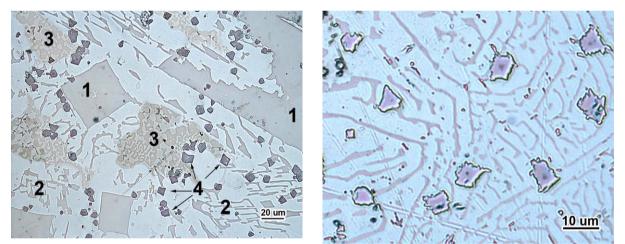
Figure 2 shows the equilibrium diagram "M-Boron", where M includes C, Mn, Si, W, Mo, Ti, Fe in amounts corresponding to the chemical composition of the alloy. The location of the alloy on the diagram is indicated by a dotted line. The solidification path, presented in Figure 3, is determined by the change in the free Gibbs energy of the individual phases, shown in Figure 4.

According to the diagram, crystallization in the alloy begins at 1472 °C by precipitation from the liquid of primary inclusions of tetragonal tungsten boride WB by reaction (1):

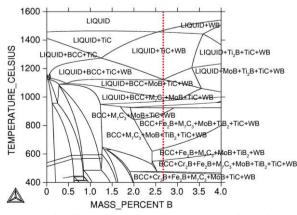
$$Liquid(L) \rightarrow L + WB(1472 - 1462 \,^{\circ}C) \tag{1}$$

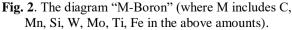
The equilibrium boron content in WB is 94.45 wt.% (Table 1)). Along with reaction (1), at 1460 °C, the cubic carbide TiC begins to crystallize (reaction (2)), and in a fairly wide range of temperatures (up to 1126 °C) these two phases are formed simultaneously with an increase in their total volume fraction to about 6 vol. %

#### $L + WB \rightarrow L + WB + TiC (1460 - 1126 °C)$ (2)



**Fig. 1**. Microstructure of the experimental alloy: (a) general view, (b) precipitates of titanium carboboride on the background of the "Chinese Script" eutectic (1 – primary precipitates M<sub>2</sub>(B,C)<sub>5</sub>, 2 – "Chinese Script" eutectic, 3 – (Fe,Cr,Mo,W,Mn)<sub>7</sub>(B,C)<sub>3</sub>-based eutectic, 4 – carboboride Ti(C,B)).





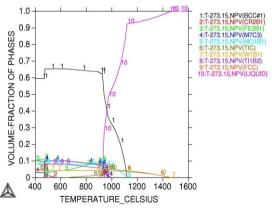
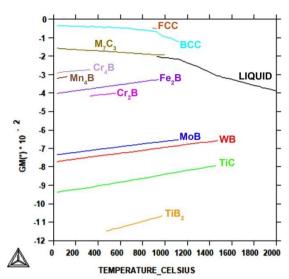


Fig. 3. Crystallization path in alloy.

Yu.G. Chabak, M.A. Golinskyi, V.G. Efremenko, K. Shimizu, H. Halfa, V.I. Zurnadzhy, B.V. Efremenko etc.

The precipitation of WB and TiC leads to the depletion of the liquid by the corresponding chemical elements (C, B, W, Ti), which causes a sequence of eutectic reactions with the crystallization of  $\alpha$ Fe in the form of ferrite (BCC - Body Centred Cubic). Under crystallization, silicon and manganese are rejected by the growing carbides and borides into the residual liquid which further transforms into ferrite. As a result, the concentration of Si and Mn in ferrite increases up 1.59 wt.% and 1.70 wt. %, accordingly, which is more than 1.5 times the content of these elements in the alloy. The equilibrium concentration of other elements in ferrite is very low, especially for carbon and titanium.

In the temperature range 1126-1000 °C, the eutectic (BCC + MoB (89.90 wt.% Mo)) is formed by reaction (3) (in parallel, the slow release of WB boride and TiC carbide continues):



**Fig. 4**. Gibbs energy temperature dependences for different phases.

 $L + WB + TiC \rightarrow L + BCC + MoB + TiC + WB (1126 - 1000 °C)$ 

(3)

Precipitation of carbide-forming elements (Ti, W, Mo)-based carbides and borides with a total volume of about 17 vol. % and crystallization of 35 vol.% ferrite sharply increases the chromium content in the residual liquid at the end of the reaction (3). This encourages the

formation of Cr-rich hexagonal carbide  $M_7C_3$  (or rather (Cr, Mn)<sub>7</sub>C<sub>3</sub>, which contains 88.2 wt.% Cr and 2,81 wt.% Mn (Table 1)), which crystallizes in the temperature range of 1000-978 °C by reaction (4), being involved in the eutectic "BCC +  $M_7C_3$ ".

$$L + BCC + MoB + TiC + WB \rightarrow L + BCC + M_7C_3 + MoB + TiC + WB (1000 - 978 \,^\circ\text{C}) \tag{4}$$

As follows from Fig. 4, in the temperature range 978-475°C it is titanium diboride  $TiB_2$  that has the lowest Gibbs energy, so at 978°C its crystallization by eutectic reaction (5) begins:

$$L + BCC + M_7C_3 + MoB + TiC + WB \rightarrow L + BCC + M_7C_3 + MoB + TiB_2 + TiC + WB(978 - 945 °C)$$
(5)

Upon its completion, the liquid is much depleted in alloying elements; therefore the boron residue binds to iron to form boride  $Fe_2B$  during the eutectic reaction (6), which occurs in the range of 984-923°C:

$$L + BCC + M_7C_3 + MoB + TiB_2 + TiC + WB \rightarrow L + BCC + Fe_2B + M_7C_3 + MoB + TiB_2 + TiC + WB(945 - 923 °C)$$
(6)

Table 1

Equilibrium phase chemical composition of the experimental alloy at 500 K and 10<sup>5</sup> Pa.

	Element content, wt. %:								
Phase	С	В	W	Mo	Ti	Cr	Mn	Si	Fe
WB	-	5.55	94.45	-	-	-	-	-	-
TiC	16.46	-	-	-	83.54	-	-	-	-
MoB	-	10.10	-	89.90	-	-	-	-	-
BCC	8.5·10 <sup>-13</sup>	3.13.10-6	2.92.10-6	-	6.7·10 <sup>-8</sup>	0.29	1.59	1.70	96.42
M <sub>7</sub> C <sub>3</sub> (Cr,Mn) <sub>7</sub> C <sub>3</sub>	8.99	-	-	-	-	88.20	2.81	-	-
Cr <sub>4</sub> B	-	4.94	-	-	-	95.06	-	-	-
Fe <sub>2</sub> B	-	8.81	-	-	-	-	-	-	91.19

Below 923°C the alloy is in the solid state. In the temperature range 923-891°C, the structures of the metal matrix are two-phase, consisting of ferrite (BCC) and austenite (FCC - Face Centred Cubic), and below 891°C it is only ferritic. In the solid state in the range of 563-333°C the formation of chromium boride  $Cr_2B$  occurs due to the dissociation of titanium diboride, and at temperatures below 333°C  $Cr_2B$  transforms into Cr-rich Cr4B boride (95.05 wt.% Cr). Below 120 °C a manganese boride Mn4B appears.

The temperature interval of equilibrium phases in the experimental alloy and their volume fraction (at room temperature) are shown in Table 2. The simulation showed that at room temperature the alloy should contain two carbide phases (TiC,  $M_7C_3$ ) and five boride phases (WB, MoB, Fe<sub>2</sub>B, Cr<sub>4</sub>B, Mn<sub>4</sub>B), and the metal matrix must be completely ferritic. The total volume fraction of carbides and borides should be 45.05 vol. %. By the structural status, the alloy is hyper-eutectic, because the crystallization of primary WB occurs before any eutectic transformation.

The thermodynamic characteristics of the chemical components and the phase chemical composition, calculated for 500 K ( $227 \text{ }^{\circ}\text{C}$ ) and a pressure of  $10^5$  Pa, are

shown in Table 3. Under these conditions, the following data were obtained for the experimental alloy: molar mass is 51.90 g/mol; enthalpy ( $\Delta H_{500}^{\circ}$ ) is  $-2.53 \cdot 10^4$  J/mol; Gibbs energy ( $\Delta G_{500}^{\circ}$ ) is  $-2.45 \cdot J/mol$ . According to the data in Table 1, the alloy is characterized by a significant inter-phase elemental redistribution. Entire ferrite-forming silicon and a significant part of austenite-forming manganese are concentrated in ferrite. Manganese is also present in chromium carbide. Strong carbide-forming elements are concentrated almost entirely in the corresponding borides and carbides (except for chromium, which is partially dissolved in ferrite).

Thus, the main sequence of formation of strengthening phases in the alloy during its crystallization is determined as WB  $\rightarrow$  TiC  $\rightarrow$  MoB  $\rightarrow$  M<sub>7</sub>C<sub>3</sub>  $\rightarrow$  TiB<sub>2</sub>  $\rightarrow$  Fe<sub>2</sub>B  $\rightarrow$  Cr<sub>2</sub>B (Cr<sub>4</sub>B)  $\rightarrow$  Mn<sub>4</sub>B. The crystallization of the alloy begins with the precipitation of primary borides and titanium carbides, after which it continued with the formation of eutectic which based on W(Mo)-rich borides. The formation of (Cr,Mn)<sub>7</sub>C<sub>3</sub>-based eutectic and TiB<sub>2</sub>-based eutectic takes place at a much lower temperature. In the temperature range 923-891 °C, the alloy had austenite in its structure, which then completely transforms into

Table 2

Temperature interval of phase precipitation and its equilibrium volume fractions at room temperature (RT).

Phase constituents	Temperature, °C					
	Start	Finish	Volume fraction at RT, vol.%			
Liquid	>1472	923	-			
WB	1472	RT	4.30			
TiC	1460	RT	4.90			
MoB	1126	RT	8.09			
BCC	1126	RT	54.95			
M <sub>7</sub> C <sub>3</sub>	1000	RT	3.00			
FCC	923	891	_			
Fe <sub>2</sub> B	945	RT	13.94			
TiB <sub>2</sub>	978	475	_			
Cr <sub>2</sub> B	563	333	_			
Cr <sub>4</sub> B	333	RT	9.96			
Mn <sub>4</sub> B	120	RT	0.86			

#### Table 3

Thermodynamic characteristics of the components in the alloy (at 500 K and 10<sup>5</sup> Pa).

Thermodynamic characteristics of the components in the anoy (at 500 K and 10 T a).						
Component	Moles mass-fraction	Activity	Potential, J/mol			
В	0.130	8.51·10 <sup>-13</sup>	$-1.16 \cdot 10^5$			
С	0.031	5.63.10-5	$-4.07 \cdot 10^4$			
Cr	0,099	2.36.10-1	$-6.01 \cdot 10^3$			
Fe	0.624	9.43·10 <sup>-1</sup>	$-2.45 \cdot 10^2$			
Mn	0.009	5.19·10 <sup>-2</sup>	$-1.23 \cdot 10^4$			
Мо	0.041	1.11.10-3	$-2.82 \cdot 10^4$			
Si	0.018	$1.47 \cdot 10^{-11}$	$-1.04 \cdot 10^{5}$			
Ti	0.027	1.61.10-14	$-1.32 \cdot 10^{5}$			
W	0.021	$1.91 \cdot 10^{-4}$	$-3.56 \cdot 10^4$			

eutectoid.

A comparison of the obtained results and the data of the article [14] shows the both coincidences and discrepancies between thermodynamic calculations and experimental data for the studied alloy. The simulation results are confirmed in terms of the structural status of the alloy, which is indeed hyper-eutectic. The structure of the real alloy revealed the presence of the predicted phase/structural constituents such as primary inclusions, and the eutectics of different types (one of which is based on W(Mo)-rich borides, another one is based on Cr-rich carboboride  $M_7(B,C)_3$ ). In addition, the presence of pearlite in the structure of the real alloy confirms the adequacy of modelling, according to which austenite was part of the structure in the temperature range of 923-891°C (as known, pearlite is formed only from austenite during eutectoid transformation).

The differences include the fact that the modelling did not predict the formation of carboborides. Also, instead of a number of forecasted eutectic reactions with the formation of different borides, there was actually only one reaction with the formation of "Chinese Script" eutectic which was based on carboboride M<sub>2</sub>(B,C)<sub>5</sub>. According to [14] M<sub>2</sub>(B,C)<sub>5</sub> contains 23 wt.% Fe, 11-18 wt.% W, Mo, Cr (each), as well as 1.5 wt.% Ti. These data show that under crystallization in the sand form, instead of the formation of different boride phases (which presumes the high-content fluctuation of the element in the liquid), only one compound was formed, the nucleus of which grew by attaching nearby dissimilar atoms with high affinity to carbon (boron). Obviously, this process was the most kinetically advantageous in a view of the limited diffusion mobility of the alloying elements atoms. It was unlikely that the local concentration of a particular element may reach the equilibrium level for a particular boride (Table 1). For a similar reason, a significant part of chromium was replaced by iron (35 wt.%) and other elements (Mo, W, Mn) in carboboride  $M_7(B,C)_3$  and a significant proportion of titanium was substituted by tungsten (10 wt.%) and molybdenum (3.5 wt.%) in carboboride Ti(C,B).

In general, satisfactory adequacy of the results of modelling the phase-structural state of the studied highboron multi-component alloy is confirmed. This indicates the prospects for more extensive use of "Thermo-Calc Software" in the design of alloys of similar complex alloying systems.

#### Conclusion

The peculiarities of thermodynamically equilibrium phase-structural state formation in a multi-component 0.72 %C-Fe-W-Mo-Cr-Ti-Mn-Si alloy with high boron content (2.75 wt.%) was studied by thermodynamic modelling using the computer program "Thermo-Calc Software". It was found that crystallization in the alloy begins at 1472°C with the formation of primary boride WB and carbide TiC and continues with a series of successive reactions with the formation of double eutectic "Ferrite + B" (where B is one of MoB, TiB<sub>2</sub>, Fe<sub>2</sub>B) and eutectic "Ferrite + Carbide M<sub>7</sub>C<sub>3</sub>». Borides of chromium (Cr<sub>2</sub>B, Cr<sub>4</sub>B) and manganese (Mn<sub>4</sub>B) are formed in the solid state. The total volume fraction of borides and carbides is 45.05 vol. %. The results of the simulation mostly coincide with the real structural state of the alloy. The exception is that under nonequilibrium crystallization a complex carboboride (W,Mo,Ti,Fe)<sub>2</sub>(B,C)<sub>5</sub> is formed instead of individual borides, and a carboborides Ti(C,B) and (Fe,Cr,Mo,W,Mn)<sub>7</sub>(B,C)<sub>3</sub> appears instead of carbides TiC and (Cr, Mn)<sub>7</sub>C<sub>3</sub>, accordingly.

The work was supported by the Ministry of Education and Science of Ukraine within the project 0122U000325.

Chabak Yu.G. – PhD, Associate Professor, Physics Department; Golinskyi M.A. – PhD student; Efremenko V.G. – Dr. Sci, Professor, Head of Physics Department; Shimizu K. – Dr. Sci, Professor, Division of Production Systems Engineering; Zurnadzhy V.I. – PhD, Associate Professor, Physics Department; Halfa H. – PhD, Associate Professor, Steel Technology Department; Efremenko B.V. – PhD, Associate Professor, Bio-Engineering Department; Kovbasiuk T.M. – PhD, Assistant Professor, Materials Science and Engineering Department.

- [1] Z. Duriagina, V. Kulyk, T. Kovbasiuk, B. Vasyliv, A. Kostryzhev, *Synthesis of functional surface layers on stainless steels by laser alloying*, Metals, 11(3), 1 (2021); <u>https://doi.org/doi:10.3390/met11030434</u>.
- [2] Y. Chabak, V. Efremenko, V. Zurnadzhy, V. Puchý, I. Petryshynets, B. Efremenko, V. Fedun, K. Shimizu, I. Bogomol, V. Kulyk, D. Jakubéczyová, *Structural and tribological studies of "(TiC + WC)/Hardened Steel" PMMC coating deposited by air pulsed plasma*, Metals, 12, 218 (2022); https://doi.org/10.3390/met12020218.
- [3] H. Pourasiabi, J. Gates, Effects of chromium carbide volume fraction on high-stress abrasion performance of NbCbearing high chromium white cast irons, Wear, 498-499, 204312 (2022); https://doi.org/10.1016/j.wear.2022.204312.
- [4] Yu. G. Chabak, V. G. Efremenko, K. Shimizu, A. Lekatou, T. V. Pastukhova, A. Yu. Azarkhov, V. I. Zurnadzhy, Comparative analysis of the microstructural features of 28 wt.% Cr cast iron fabricated by pulsed plasma deposition and conventional casting, J. Mater. Eng. Perform., 27(2), 379 (2018); https://doi.org/10.1007/s11665-017-3102-z.
- [5] M. Hashimoto, O. Kubo, and Y. Matsubara, Analysis of carbides in multi-component white cast iron for hot rolling mill rolls, ISIJ Int., 44(2), 372 (2004); <u>https://doi.org/10.2355/isijinternational.44.372.</u>
- [6] Y. Yokomizo, N. Sasaguri, K. Nanjo, and Y. Matsubara, *Continuous cooling transformation behavior of multi*component white cast iron, J. Jpn. Foundry Eng. Soc., 74 (1), 9 (2002).

- [7] Y. Zhang, K. Shimizu, X.B. Yaer, K. Kusumoto, and V.G. Efremenko, *Erosive wear performance of heat treated multi-component cast iron containing Cr, V, Mn and Ni eroded by alumina spheres at elevated temperatures*, Wear, 390-391, 135 (2017); <u>https://doi.org/10.1016/j.wear.2017.07.017.</u>
- [8] H.K. Zeytin, H. Yildirim, B. Berme, S. Duduoĝlu, G. Kazdal, A. Deniz, Effect of Boron and Heat Treatment on Mechanical Properties of White Cast Iron for Mining Application, J. Iron Steel Res. Int., 18(11), 31 (2011): https://doi.org/10.1016/S1006-706X(11)60114-3.
- [9] O. V. Sukhova, *The effect of carbon content and cooling rate on the structure of boron-rich Fe–B–C alloys*, Physics and Chemistry of Solid State, 21(2), 355 (2020); <u>https://doi.org/10.15330/PCSS.21.2.355-360</u>.
- [10] S. Ma, J. Zhang, Wear resistant high boron cast alloy-A review, Rev. Adv. Mater. Sci., 44, 54 (2016).
- [11] Y.X. Jian, Z.F. Huang, J.D. Xing, X.T. Liu, L. Sun, B.C. Zheng, Y. Wang, *Investigation on two-body abrasive wear behavior and mechanism of Fe–3.0 wt% B cast alloy with different chromium content*, Wear, 362-363, 68 (2016); <u>https://doi.org/10.1016/j.wear.2016.04.029.</u>
- [12] M. Shengqiang, X. Jiandong, G. Shaoqiang, B. Yu, F. Hanguang, L. Ping, H. Zhifu, C. Wei, *Microstructural evolution and mechanical properties of the aluminum-alloyed Fe-1.50 wt%B-0.40 wt%C high-speed steel*, Materials Chemistry and Physics 199, 356 (2017); <u>https://doi.org/10.1016/j.matchemphys.2017.07.023.</u>
- [13] Y.G. Chabak, V.I. Fedun, K. Shimizu, V.G. Efremenko, V.I. Zurnadzhy, *Phase-structural composition of coating obtained by pulsed plasma treatment using eroded cathode of T1 high speed steel*, Problems of Atomic Science and Technology, 104(4), 100 (2016).
- [14] Yu. G. Chabak, K. Shimizu, V. G. Efremenko, M. A. Golinskyi, K. Kusumoto, V. I. Zurnadzhy, A. V. Efremenko, *Microstructure and phase elemental distribution in high-boron multi-component cast irons*, International Journal of Minerals, Metallurgy, and Materials, 29(1), 78 (2022); <u>https://doi.org/10.1007/s12613-020-2135-8</u>.
- [15] S. Son, J. Moon, K. Jongun, Hyeonseok, P. Asghari-Rad, H. Kato, H. Kim, V. Zherebtsov, Novel Co-Cu-based immiscible medium-entropy alloys with promising mechanical properties, Metals, 11, 238 (2021); https://doi.org/10.3390/met11020238.
- [16] B. Efremenko, A. Belik, Y. Chabak, H. Halfa, Simulation of structure formation in the Fe–C–Cr–Ni–Si surfacing materials, Eastern-European Journal of Enterprise Technologies, 2 12(92), 33 (2018); https://doi.org/10.15587/1729-4061.2018.124129.
- [17] B. N. Mordyuk, S. M. Voloshko, V. I. Zakiev, A. P. Burmak, V. V. Mohylko, *Enhanced resistance of Ti6Al4V alloy to high-temperature oxidation and corrosion by forming alumina composite coating*, J. Mater. Eng. Perform., 30(3), 1780 (2021); <u>https://doi.org/10.1007/s11665-021-05492-y.</u>
- [18] T. V. Loskutova, I. S. Pogrebova, V. G. Khyzhnyak, M. M. Bobina, N. S. Nikitina, Protective properties of a new type coatings involving titanium, chromium, aluminium, Materials Today: Proceedings, 6, 202 (2019); https://doi.org/10.1016/j.matpr.2018.10.095.

Ю.Г. Чабак<sup>1,2</sup>, М.А. Голинський<sup>1</sup>, В.Г. Єфременко<sup>1,2</sup>, К. Шиміцу<sup>3</sup>, Х. Халфа<sup>4</sup>, В.І. Зурнаджи<sup>1</sup>, Б.В. Єфременко<sup>1</sup>, Т.М. Ковбасюк<sup>5</sup>

# Моделювання фазово-структурного стану в гібридному мультикомпонентному сплаві з високим вмістом бору

<sup>1</sup>Приазовський державний технічний університет, Маріуполь, Україна, <u>vgefremenko@gmail.com</u>, <sup>2</sup>Інститут матеріалознавства Словацької Академії наук, Кошице, Словаччина, <sup>3</sup>Муроранський інститут технології, Муроран, Японія,

<sup>4</sup>Центральний інститут металургійних досліджень і розробок, Элтеббін, Хелван, Каїр, Єгипет, <sup>5</sup>Національний університет «Львівська політехніка», Львів, Україна

В роботі проаналізовано структуроутворення у мультикомпонентному Fe-W-Mo-Cr-Ti-Mn-Si сплаві триботехнічного призначення, що вміщує 0,72 мас. % С та 2,75 мас. % В. Комп'ютерне моделювання рівноважного процесу кристалізації виконували із застосуванням програми «Thermo-CalcSoftware». Сплав відноситься до заевтектичних композицій; його кристалізація починається при 1472 °C з формування первинного бориду WB і карбіду TiC. Після низки наступних евтектичних реакцій (в інтервалі 1126-923 °C) та твердофазних перетворень в сплаві формується набір рівноважних фаз, що на момент досягнення кімнатної температури складається із боридів WB, MoB, Fe<sub>2</sub>B, Cr<sub>4</sub>B, Mn<sub>4</sub>B, карбідів TiC,  $M_7C_3$  та фериту. Загальна об'ємна частка боридів та карбідів становить 45,05 об. %. Співставлення отриманих даних з результатами дослідження реального сплаву показало, що моделювання із «Thermo-CalcSoftware» забезпечує задовільну адекватність при прогнозуванні структури в сплавах обраної системи легування.

Ключові слова: мультикомпонентний сплав, бориди, карбіди, мікроструктура, моделювання.